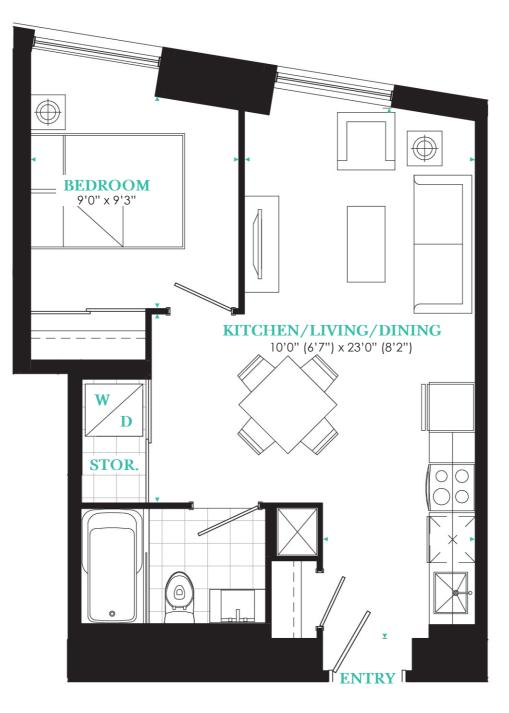
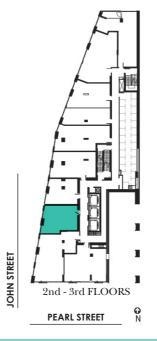


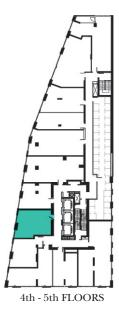
Suite Area:

508 SQ.FT.









PINNACLE INTERNATIONAL

All areas and stated room dimensions are approximate. Sizes and specifications are subject to change without notice. Actual living area and balcony/terraces may vary from floor stated areas. E. & O.E.